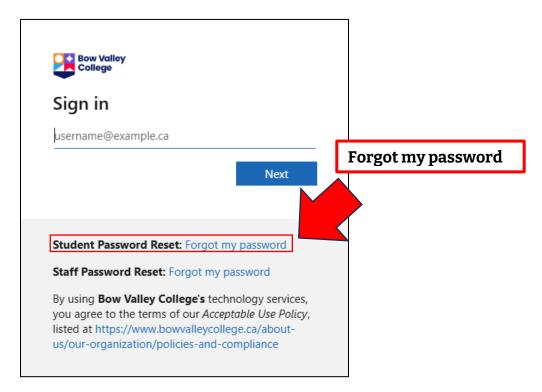
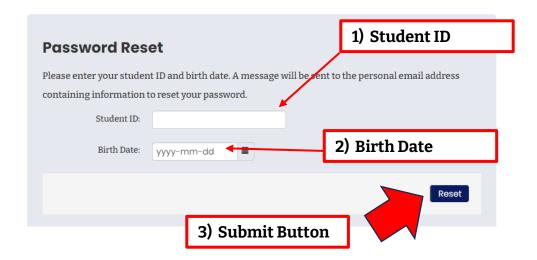
## **How to: Reset your MyBVC Password**

- 1. On the login screen, click on the link that says "forgot my password"
  - a. You can also go directly to the password reset page at : https://account.mybvc.ca/PasswordReset.aspx

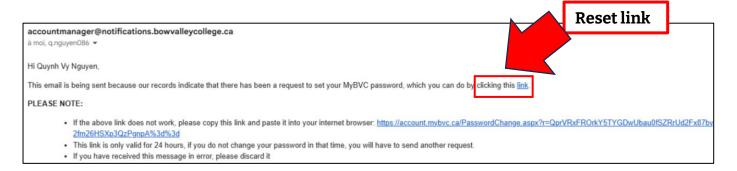


2. On the reset screen, enter your **Student ID** and **Birth Date**. Then click once on the **Reset Button**.

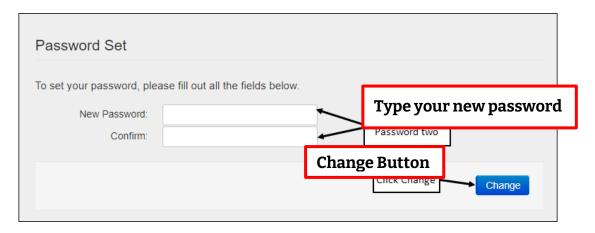




- 3. An email with instructions will be sent to your PERSONAL email. This is the email account you used when you applied to attend BVC.
- 4. Click on the link in the email to reset your password.



5. On the Password Reset page, **pick a new password** and then click once on the **Change Button** to create your new password.



## Passwords must follow these rules:

- The password cannot contain your name, Student ID number or birth date.
- The password must be eight characters or more.
- The password must use at LEAST three things in this list:
  - a. Lowercase letter
  - b. Uppercase letter
  - c. Number
  - d. Symbol (eg. !@\*&)

If the self-password reset does not work, visit or call the BVC Service Desk at 403-410-1611 to have your password reset.

